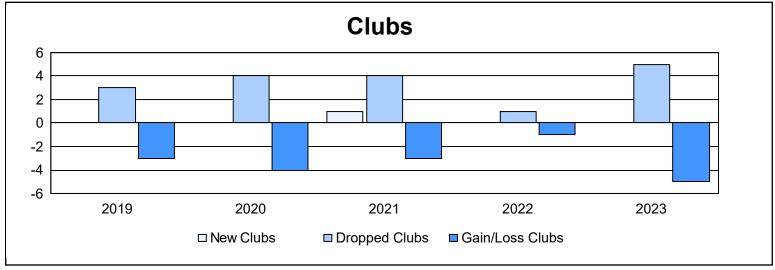
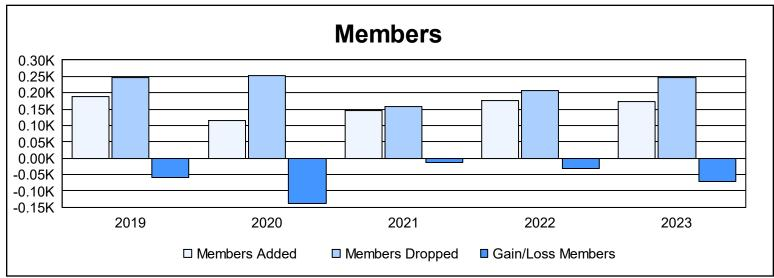
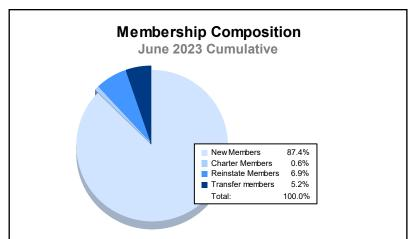
District 16 L

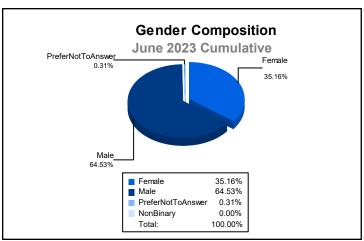
As of June 2023 Cumulative

Year	New Clubs	Dropped Clubs	Gain/ Loss Clubs	New Members	Charter Members	Reinstate Members	Transfer Members	Total Member Added	Total Members Dropped	Gain/ Loss Members
2018-2019	0	3	-3	142	6	19	20	187	245	-58
2019-2020	0	4	-4	81	4	17	14	116	253	-137
2020-2021	1	4	-3	70	28	35	12	145	157	-12
2021-2022	0	1	-1	132	4	36	4	176	206	-30
2022-2023	0	5	-5	152	1	12	9	174	246	-72
Average	0	3	-3	115	9	24	12	160	221	-62









MBR0065 Page 2 of 2 3/6/2024 2:33:53PM